

Free Printable Flash Cards (Print Font)







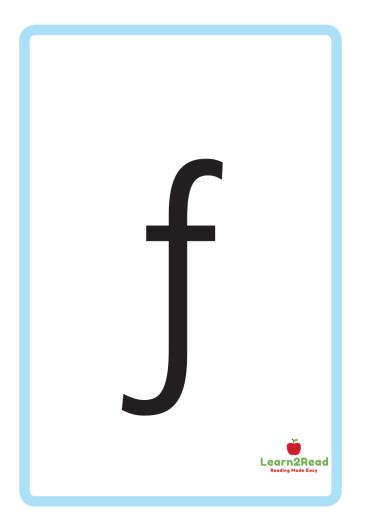


d



























N









D







S



t























Steps to Make the Flash Cards

Step 1: Take a print out of the above slides on A4 Size Sheets

Step 2: Cut them out along the blue boundaries

Step 3: Paste them on a thick cardboard like paper so that it becomes like a card and is sturdy

Step 4: Enjoy with your child and make learning FUN!

